

PRODUCT CERTIFICATE

Knauf Insulation d.o.o.

manufactures

Mineral fibre pipe sections Thermo-teK PS Pro ALU

Product Thermo-teK PS Pro ALU is aimed to be used as pipe penetration seals in partition walls and floors. System consists of stone wool and aluminum covering. This certificate is based on an initial type testing and assessment of the product to the certification criteria SERT R69. The fire resistance properties of the system is tested according to test standard EN 1366-3 and classified according to EN 13501-2 at MPA NRW, Erwitte. Fire resistance properties are presented in this product certificate. Products are CE-marked and resistance to fire properties are according to product standard EN 14303 and presented in Declaration of conformity. A summary of the reaction to fire characteristics is presented below. Resistance to fire characteristics are presented in Annex 1.

Table 1. Density, reaction to fire properties and cover material

Product name	Density (kg/m³)	Thickness (mm)	Reaction to fire EN 13501-1	Cover material
Thermo-teK PS Pro ALU	85 - 135	20 - 120	A2-S1, d0	Aluminum foil

According to the test results Thermo-teK PS Pro ALU can be used as pipe penetration seals for non-combustible pipes and plastic pipes mounted in rigid partition walls and floors as well as in light weight wall partitions. Rigid wall and floor construction needs to have minimum density of 550 kg/m³ and thickness of the wall minimum 100 mm and floor minimum 150 mm. Lightweight partition has to be classified according to EN 13501-2 and thickness of the wall to be minimum 94 mm.

Thermo-teK PS Pro ALU insulated pipe sections are mounted on partition construction according to manufacturer instructions. Responsible assembler draws up the installation certificate according to manufacturer example. Mounting details are presented in Annex 2.

The remaining gap of 10 - 50 mm shall be filled with class-A, gypsum based material to the depth of the component. Insulating shells shall be wound with steel wire c/c of < 200 mm.

This certificate is valid until June 9, 2024 on condition that the product is not essentially changed and the manufacturer and Eurofins Expert Services Oy have a valid contract on certification. To check the validity of this certificate, www.sertifikaattihaku.fi. Other conditions are listed on the reverse side of the certificate.

Espoo, June 10, 2019

Tiina Ala-Outinen
Business Manager

Espoo, June 10, 2019

Heli Välimäki
Senior Expert

This document has been signed electronically

PRODUCT CERTIFICATE

No EUFI29-19002580-C June 10, 2019

2 (2)

The validity of the certificate:

Where reference is made in this certificate to any regulations, publications, standards or other documents, it shall be construed as a reference to such publication in the form of which it is in force at the date of this certificate.

The manufacturer is responsible for the quality and continuous quality control of the product. In granting this certificate, Eurofins Expert Services Oy does not accept responsibility to any person or body for any loss or damage incurred in respect of personal injury arising as direct or indirect result of the use of this product.

The use of the name of EurofinsExpert Services Oy or the name Eurofins in any other form in advertising or distribution in part of this certificate is only permissible with written authorisation from Eurofins Expert Services Oy.





Annex 1 1 (5)

ANNEX 1

Fire retarding sealing in Wall

Table 1.

Non-combustible metal pipes insulated with Thermo-teK PS Pro ALU Insulation length 1200 mm, Case LS, (localized insulation) Thickness Thickness of the pipe Pipe material Pipe diameter Fire d_u, mm of insulation resistance mm s, mm class Copper ≤54 20 - 100 EI 120 Steel 30 - 120 EI 120 >54...≤89 $\geq 0.7 - 2.5$ Stainless steel >89...≤108 30 - 110 EI 90 Cast iron ≤115 30 - 110 Steel EI 90 stainless steel 30 - 90 EI 90 >115...≤140 \geq 2,5 - 14,2 Cast iron 50 EI 90 ≤168 >50 - 80 EI 60

With covered pipe end configuration (C/C),

Table 2.

Non-combustible me	Non-combustible metal pipes insulated with Thermo-tek PS Pro ALU C/U						
Continuous insulation	Continuous insulation over entire length of pipe, Case CS, (continuous insulation)						
Pipe material	Pipe diameter d _u , mm	Thickness of insulation s, mm	Thickness of the pipe mm	Fire resistance class			
Copper	<54	20 - 100					

	d _u , mm	of insulation	mm	resistance
		s, mm		class
Copper	≤54	20 - 100		
Steel	>54≤89	30 - 120	≥ 0,7 - 2,5	
Stainless steel Cast iron	>89≤108	30 - 110	2 0,7 - 2,0	El 120
Steel	≤115	30 - 110		
stainless steel	>115≤140	30 - 90	≥ 2,5 – 14,2	
Cast iron	≤168	50 - 80		

With covered pipe end configuration (C/C)

Table 3.

Multi-layer composite pipes insulated with Thermo-teK PS Pro ALU U/C Insulation length 1200 mm, Case LS, (localized insulation)							
Pipe material Pipe diameter du, mm Thickness of the pipe diameter of insulation s, mm Thickness of the pipe resistance class							
aquatherm green	≤ 50 ≤ 110	20 - 100 30	≤ 6,9 ≤ 15,2	- El 120			
pipe MS	≤ 110	> 30 - 110	≤ 15,2	El 90			
alpex F50 Profi	≤ 32	20 - 80	≤ 3,0				
alpex L	≤ 75	30 - 80	≤ 5,0	EI 120			
Uponor	≤ 50	20-100	≤ 4,5	_ [120			
MLC pipe, white	≤ 110	30-100	≤ 10,0				

With covered pipe end configuration (C/C)



Annex 1 2 (5)

Table 4.

Asymmetric insulation with Thermo-teK PS Pro ALU U/C Insulation length ≥ 600 mm, Case LS, (localized insulation)						
Pipe material	Pipe diameter d _u , mm	Thickness of insulation s, mm	Thickness of the pipe mm	Fire resistance class		
aquatherm green pipe MS	≤ 32	20 - 50	≤ 4,5	EI 60		
alpex F50 Profi	≤ 32	20 - 50	≤ 3,0	El 90		
Uponor MLC pipe, white	≤ 32	20 - 50	≤ 3,0	EI 60		

Fire retarding sealing in Floor

Table 5.

Non-combustible metal pipes insulated with Thermo-teK PS Pro ALU C/U						
Insulation length 12	Insulation length 1200 mm, Case LS, (localized insulation)					
Pipe material	Pipe diameter du, mm	Thickness of insulation s, mm	Thickness of the pipe mm	Fire resistance class		
Copper Steel	≤54 >54≤89	20 - 100 30 - 120 ≥ 0,7 - 2,5	El 120			
Stainless steel Cast iron	>89≤108	30 - 110	2 0,7 - 2,0	El 90		
Steel	≤115	30 - 110				
stainless steel	>115≤140	30 - 90	> 2.5 14.2	EI 120		
Cast iron	≤168	50 >50 - 80	· ≥ 2,5 – 14,2	ELIZU		

Table 6.

Non-combustible metal pipes insulated with Thermo-teK PS Pro ALU C/U						
Continuous insulation	Continuous insulation over entire length of pipe, Case CS, (continuous insulation)					
Pipe material	Pipe diameter d _u , mm	Thickness of insulation	Thickness of the pipe mm	Fire resistance		
s, mm class						
Copper	≤54	20 - 100	≥ 0,7 - 2,5			
Steel	>54≤ 89	30 - 120				
Stainless steel Cast iron	>89≤ 108	30 - 110	20,7 - 2,3	EI 120		
Steel	≤115	30 - 110]		
stainless steel	>115≤140	30 - 90	≥ 2,5 – 14,2			
Cast iron	≤168	50 - 80	,-			



Annex 1 3 (5)

Table 7.

Multi-layer composite pipes insulated with Thermo-teK PS Pro ALU U/C						
Insulation length 1200 mm, Case LS, (localized insulation) Pipe material Pipe diameter Thickness of the pipe du, mm of insulation mm Fire resistance						
		s, mm		class		
aquatherm green	≤ 50	20 - 100	≤ 6,9			
pipe MS	≤ 110	30 - 100	≤ 15,2			
alpex F50 Profi	≤ 32	20 - 80	≤ 3,0	El 120		
alpex L	≤ 75	30 - 80	≤ 5,0	1 El 120		
Uponor	≤ 50	20 - 100	≤ 4,5			
MLC pipe, white	≤ 110	30 - 100	≤ 10,0	1		

Table 8.

Asymmetric insulation with Thermo-teK PS Pro ALU , installed on top side of the ceiling. U/C Insulation length ≥ 600 mm, Case LS, (localized insulation)					
Pipe material	Pipe diameter du, mm	Thickness of insulation s, mm	Thickness of the pipe mm	Fire resistance class	
aquatherm green pipe MS	≤ 32	20 - 50	≤ 4,5		
alpex F50 Profi	≤ 32	20 - 50	≤ 3,0	El 120	
Uponor MLC pipe, white	≤ 32	20 - 50	≤ 3,0		

Table 9.

Asymmetric insulation with Thermo-teK PS Pro ALU , installed on bottom side of the ceiling. U/C					
Insulation length ≥ 600 mm, Case LS, (localized insulation)					
Pipe material Pipe diameter du, mm Thickness of the pipe diameter of insulation s, mm Fire resistance class					
aquatherm green pipe MS	≤ 32	20 - 50	≤ 4,5	EI 60	
alpex F50 Profi	≤ 32	20 - 50	≤ 3,0	EI 120	
Uponor	≤ 32	20	≤ 3,0	El 120	
MLC pipe, white	≤ 32	> 20 - 50	≤ 3,0	El 90	



Annex 1 4 (5)

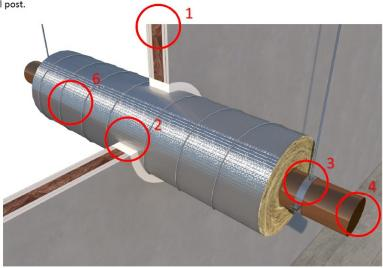
ANNEX 2

Mounting instructions and detailed drawings

Mounting instructions

1. WALL STRUCTURE

Knauf Insulation seal systems for pipes penetrating wall might be used both in lightweight and massive walls. The same fire resistance intended for pipe insulation must be applied to the wall. The thickness of the wall must be minimally 94 mm and no part of the penetration seal may be located less than 100 mm from the lightweight wall post.



2. GAP FILLING

The remaining gap of 10-50 mm shall be filled with class-A, gypsum based material to the depth of the component. Insulating shells shall be wound with steel wire c/c of < 200 mm.

3. SUSPENSION SYSTEM

First brackets (supports) for the pipes must be positioned at a spacing of \leq 650 mm from the wall. The brackets must be non-combustible.

4. PIPES


Pipe dimensions and material must be in harmony with materials listed in Annex 1, tables 1-9.

5. CEILING STRUCTURE

Ceiling structures are massive. Their thickness must be \geq 150 mm and their density \geq 550 kg/m³.

6. GENERAL REQUIREMENTS

All pipes must only be passed through the wall/ceiling at right angels. In addition, pipe insulation must be wound by steel wire with $\emptyset \ge 0.6$ mm at least 6 turns/m. The spacing between every single wire loops must be < 200 mm.






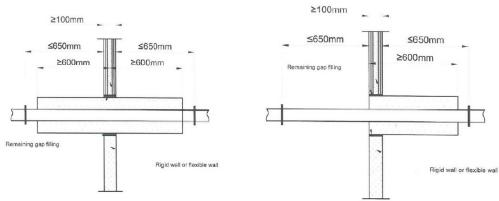
Annex 1 5 (5)

7. ALLOWED PIPE ASSEMBLIES

Pipes can be easily grouped in existing holes. The distance between grouped insulated pipes is 0 mm. This pipe assembly will have fire resistance equal to the shortest classification period. A spacing of \geq 100 must be observed from other installations/penetration seals.



9. WALL INSTALLATION DIMENSIONS



10. CEILING INSTALLATION DIMENSIONS

